


Introduction to Routing

How traffic flows on the Internet

Philip Smith pfs@cisco.com RIPE NCC Regional Meeting, Dubai, December 2003

Agenda

- Topologies and Definitions
- Routing and How it Works
- BGP
- Aggregation
- Summary



Topologies and Definitions

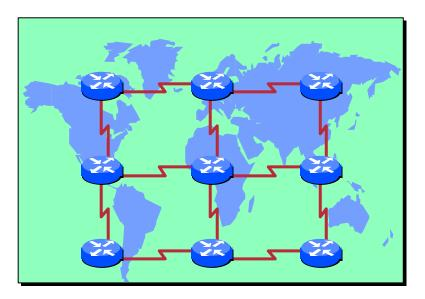
What does all the jargon mean?

Network Topologies

Cisco.com

Routed backbone

- Routers are the infrastructure
- Physical circuits run between routers
- Easy routing configuration, operation and troubleshooting



Network Topologies

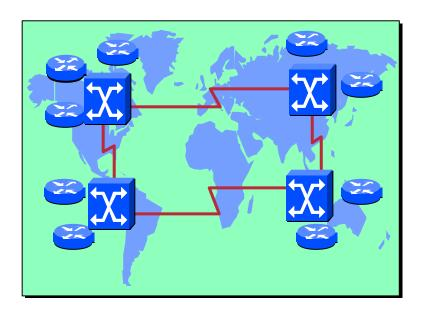
Switched backbone

- frame relay or ATM switches in the core surrounded by routers
- Physical circuits run between switches

Virtual circuits run between routers

- more complex routing and debugging
- "traffic management"





Definitions

Cisco.com

• PoP – Point of Presence

Physical location of ISP's equipment

Sometimes called a "node"

vPoP – virtual PoP

To the end user, it looks like an ISP location

In reality a back hauled access point

Used mainly for consumer access networks

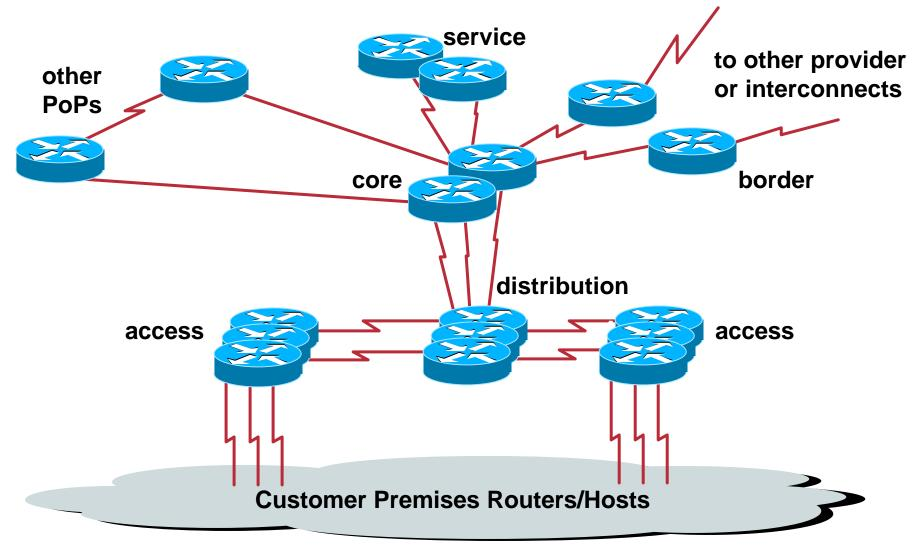
Hub/SuperPoP – large central PoP

Links to many PoPs

PoP Topologies

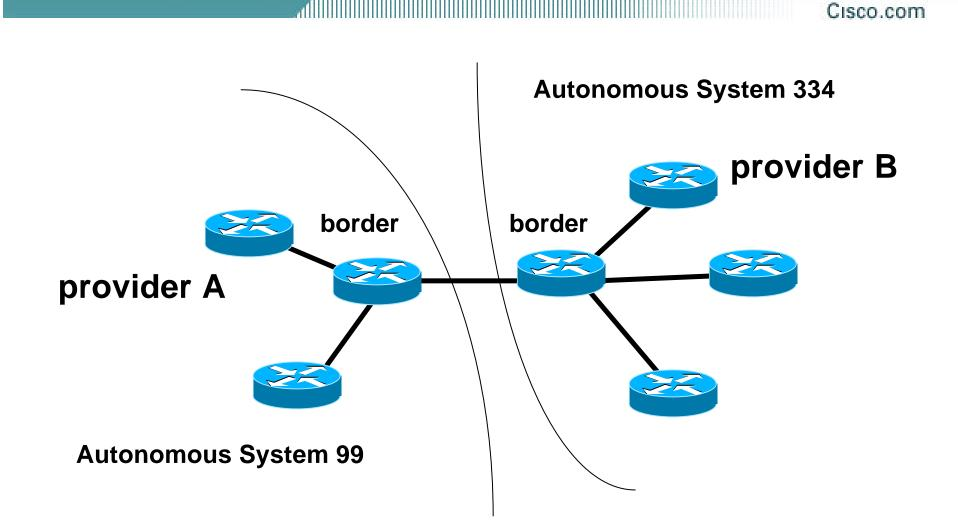
- Core routers
 - high speed trunk connections
- Distribution routers
 - higher port density, aggregating network edge to the network core
- Access routers
 - high port density, connecting the end users to the network
- Border routers
 - connections to other providers
- Service routers
 - hosting and servers
- Some functions might be handled by a single router

PoP Topologies






Private Interconnect



Public Interconnect Point

- IXP Internet eXchange Point
- NAP Network Access Point
- Location or facility where several ISPs are present and connect to each other over a common shared media



Routing Basics

Now we understand the high level, how does it all work...?

Cisco.com

- Internet is made up of the ISPs who connect to each other's networks
- How does an ISP in Kenya tell an ISP in Japan what customers they have?
- And how does that ISP send data packets to the customers of the ISP in Japan, and get responses back

After all, as on a local ethernet, two way packet flow is needed for communication between two devices

Cisco.com

ISP in Kenya could buy a direct connection to the ISP in Japan

But this doesn't scale – thousands of ISPs, would need thousands of connections, and cost would be astronomical

 Instead, ISP in Kenya tells his neighbouring ISPs what customers he has

And the neighbouring ISPs pass this information on to their neighbours, and so on

This process repeats until the information reaches the ISP in Japan

- This process is called "Routing"
- The mechanisms used are called "Routing Protocols"
- Routing and Routing Protocols ensures that the Internet can scale, that thousands of ISPs can provide connectivity to each other, giving us the Internet we see today

Cisco.com

 ISP in Kenya doesn't actually tell his neighbouring ISPs the names of the customers

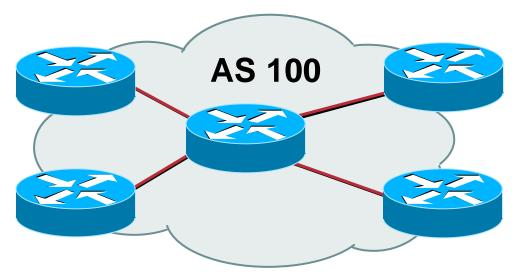
(network equipment does not understand names)

 Instead, he has received an IP address block as a member of the Regional Internet Registry serving Kenya

He announces this address block to his neighbouring ISPs – this is called "announcing a route"

His customers have received address space from this address block as part of their "Internet service"

Autonomous System (AS)



- Collection of networks with same routing policy
- Single routing protocol
- Usually under single ownership, trust and administrative control
- Identified by 16-bit integer, of which 1-64511 are available for public use

More Definitions

(1111)

Cisco.com

• Neighbours

AS's which directly exchange routing information

Routers which exchange routing information

Announce

send routing information to a neighbour

• Accept

receive and use routing information sent by a neighbour

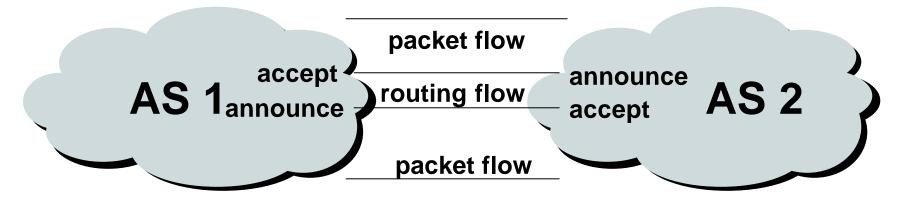
• Originate

insert routing information into external announcements (usually as a result of the IGP)

• Peers

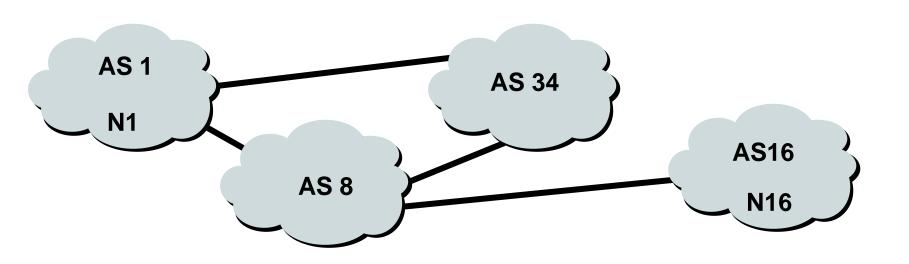
routers in neighbouring AS's or within one AS which exchange routing and policy information

Routing flow and Packet flow



- For networks in AS1 and AS2 to communicate:
 - AS1 must announce to AS2
 - AS2 must accept from AS1
 - AS2 must announce to AS1
 - AS1 must accept from AS2
- Direction of Traffic flow is always opposite to the direction of the flow of Routing information

Routing Flow/Packet Flow: With multiple ASes



• For net N1 in AS1 to send traffic to net N16 in AS16:

AS16 must originate and announce N16 to AS8

AS8 must accept N16 from AS16

AS8 must announce N16 to AS34 or AS1

AS1 must accept N16 from AS8 or AS34

• For two way packet flow, similar policies must exist for N1

Routing Policy

Cisco.com

- Used to control traffic flow in and out of an ISP network
- ISP makes decisions on what routing information to accept and discard from its neighbours

Individual routes

Routes originated by specific ASes

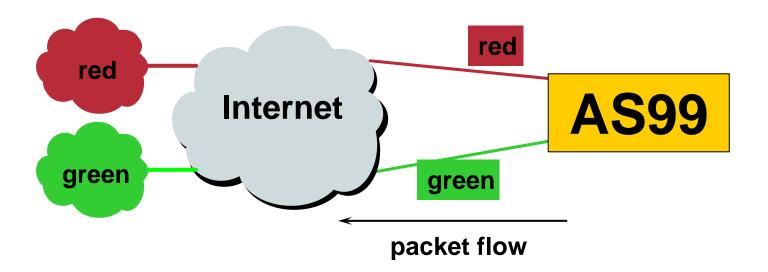
Routes traversing specific ASes

Routes belonging to other groupings

Groupings which you define as you see fit

Routing Policy Limitations

Cisco.com



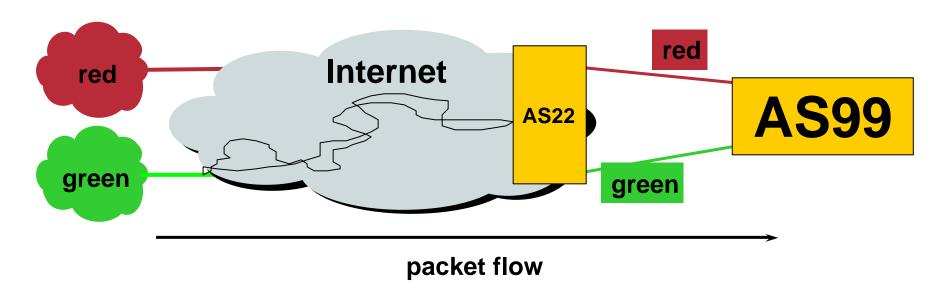
- AS99 uses red link for traffic to the red AS and the green link for remaining traffic
- To implement this policy, AS99 has to:

Accept routes originating from the red AS on the red link

Accept all other routes on the green link

RIPE NCC Dubai

Routing Policy Limitations



- AS99 would like packets coming from the green AS to use the green link.
- But unless AS22 cooperates in pushing traffic from the green AS down the green link, there is very little that AS99 can do to achieve this aim

Routing Policy Limitations

Cisco.com


• In the Internet today:

130000 prefixes (not realistic to set policy on all of them individually)

16500 origin AS's (too many)

Routes tied to a specific AS or path may be unstable regardless of connectivity

Groups of ASes are a natural abstraction for filtering purposes



Routing Protocols

We now know what routing means...

...but what do the routers get up to?

Routing Protocols

Cisco.com

Routers use "routing protocols" to exchange routing information with each other

IGP is used to refer to this process on routers running inside an ISP's network

EGP is used to refer to the process running between routers bordering directly connected ISP networks

What Is an IGP?

Cisco.com

Interior Gateway Protocol

Used within an Autonomous System

Carries internal infrastructure prefixes

Examples – OSPF, ISIS, EIGRP...

• Needed for scaling the ISP's backbone

Only used for ISP's infrastructure addresses, not customers

Design goal is to minimise number of prefixes in IGP to aid scalability and rapid convergence

What Is an EGP?

Cisco.com

• Exterior Gateway Protocol

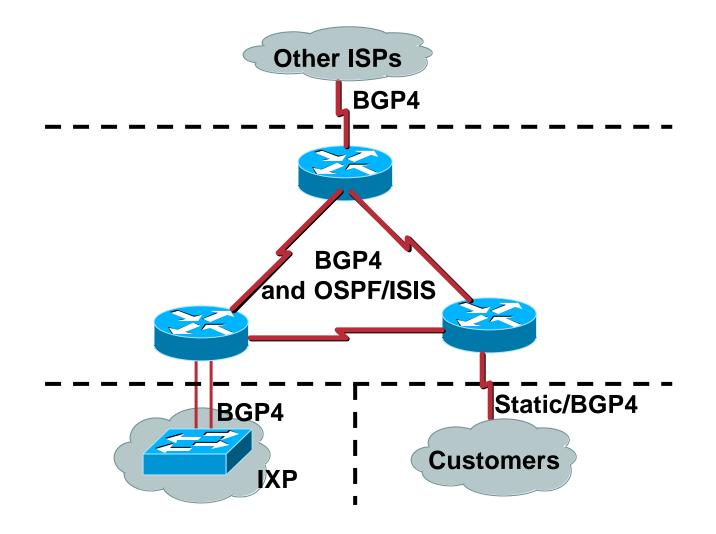
Used to convey routing information between Autonomous Systems


De-coupled from the IGP

Current EGP is **BGP4**

- Allows scaling to a large network
- Defines administrative boundaries
- Used to apply Routing Policy

Hierarchy of Routing Protocols





BGP Basics

People (and routers) talk about BGP – what is it?

Border Gateway Protocol

Cisco.com

 Routing Protocol used to exchange routing information between networks

exterior gateway protocol

• Described in RFC1771

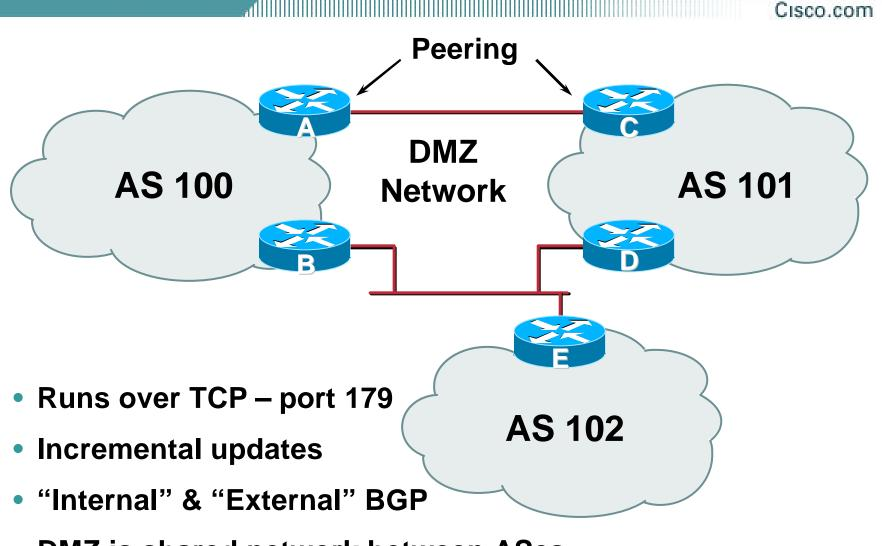
work in progress to update

www.ietf.org/internet-drafts/draft-ietf-idr-bgp4-23.txt

The Autonomous System is BGP's fundamental operating unit

It is used to uniquely identify networks with common routing policy

BGP Basics



• DMZ is shared network between ASes

BGP General Operation

Cisco.com

 Learns multiple paths via internal and external BGP speakers

- Picks the best path and installs in the forwarding table
- Best path is sent to external BGP neighbours
- Policies applied by influencing the best path selection

Cisco.com

BGP used internally (iBGP) and externally (eBGP)

iBGP used to carry

some/all Internet prefixes across ISP backbone ISP's customer prefixes

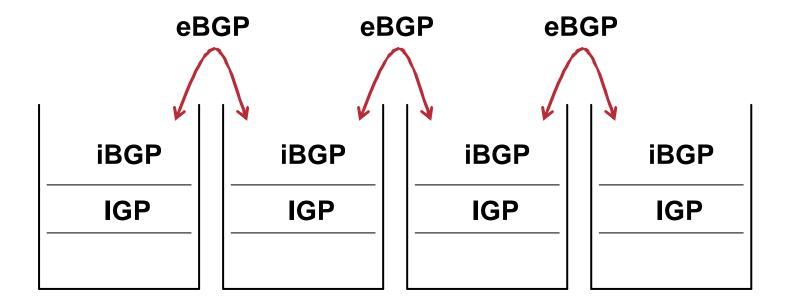
eBGP used to


exchange prefixes with other ASes implement routing policy

BGP/IGP model used in ISP networks

Cisco.com

Model representation





Aggregation

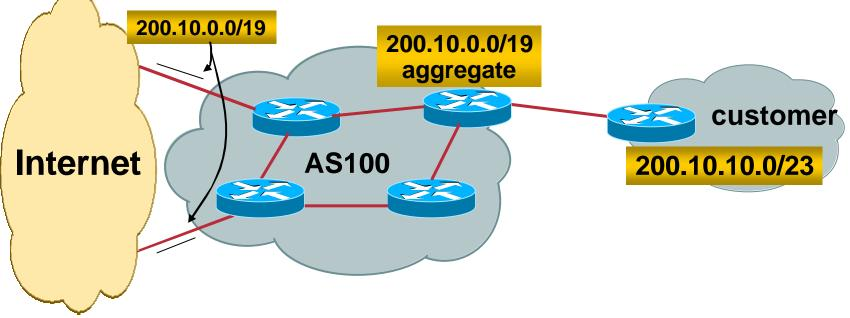
How to announce reachability information to the Internet

"Quality or Quantity?"

Aggregation

- Aggregation means announcing the address block received from the RIR to the other ASes connected to your network
- Subprefixes of this aggregate *may* be:
 - Used internally in the ISP network
 - Announced to other ASes to aid with multihoming
- Unfortunately too many people are still thinking about class Cs, resulting in a proliferation of /24s in the Internet routing table

Aggregation – Example



- Customer has /23 network assigned from AS100's /19 address block
- AS100 announced /19 aggregate to the Internet

Aggregation – Good Example

Cisco.com

Customer link goes down

their /23 network becomes unreachable

/23 is withdrawn from AS100's iBGP

 /19 aggregate is still being announced

no BGP hold down problems

no BGP propagation delays

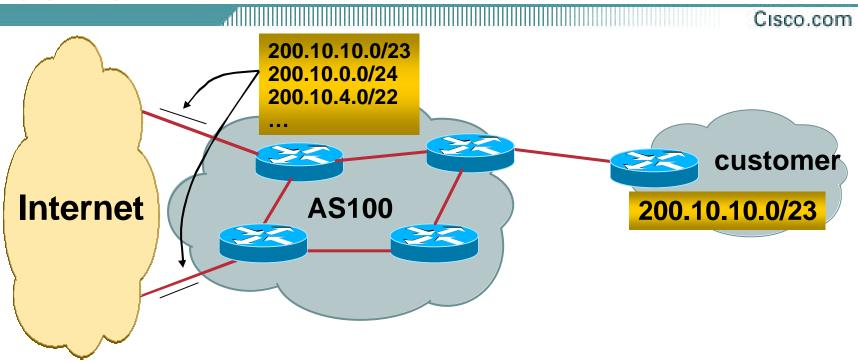
no damping by other ISPs

- → Customer link returns
 - Their /23 network is visible again

The /23 is re-injected into AS100's iBGP

- The whole Internet becomes visible immediately
- Customer has Quality of Service perception

Aggregation – Example



- Customer has /23 network assigned from AS100's /19 address block
- AS100 announces customers' individual networks to the Internet

Aggregation – Bad Example

Cisco.com

Customer link goes down

Their /23 network becomes unreachable

/23 is withdrawn from AS100's iBGP

• Their ISP doesn't aggregate its /19 network block

/23 network withdrawal announced to peers

starts rippling through the Internet

added load on all Internet backbone routers as network is removed from routing table → • Customer link returns

Their /23 network is now visible to their ISP

Their /23 network is readvertised to peers

Starts rippling through Internet

Load on Internet backbone routers as network is reinserted into routing table

Some ISP's suppress the flaps

Internet may take 10-20 min or longer to be visible

Where is the Quality of Service???

Aggregation – Summary

Cisco.com

Good example is what everyone should do!
 Adds to Internet stability
 Reduces size of routing table
 Reduces routing churn
 Improves Internet QoS for everyone

 Bad example is what too many still do! Why? Lack of knowledge?

The Internet Today (December 2003)

Cisco.com

 Current Internet Routing Table Statistics **BGP Routing Table Entries** 130957 **Prefixes after maximum aggregation** 80657 **Unique prefixes in Internet** 62723 **Prefixes smaller than registry alloc** 57878 /24s announced 71544 only 5492 /24s are from 192.0.0/8 ASes in use 16265

Efforts to improve aggregation

Cisco.com

• The CIDR Report

Initiated and operated for many years by Tony Bates

Now combined with Geoff Huston's routing analysis


www.cidr-report.org

Results e-mailed on a weekly basis to most operations lists around the world

Lists the top 30 service providers who could do better at aggregating

Agenda

- Topologies and Definitions
- Routing and How it Works
- BGP
- Aggregation
- Summary



Introduction to Routing

How traffic flows on the Internet

Philip Smith pfs@cisco.com RIPE NCC Regional Meeting, Dubai, December 2003