Measuring ROA deployment at the top of the DNS

Or, Taking a Simple Number and Really, Really, Really, Over Thinking It

Edward Lewis

RIPE WG Interim Session 9 December 2020

ICANN

Origin of This Work

- CENTR Jamboree 2019
 - Job Snijders on the agenda to talk to Registry Operators
 - The Topic: RPKI for ccTLD Peers
 - Why the ccTLDs ought to validate routing information
 - Expected a talk on how RPKI could protect routes to name servers
 - So, I began to work on a talk related to that (route information signing)

Setting Expectations

- The central theme of this talk is the methodology
 - What is covered in the assessment
 - How the experiment space is divided
- There's not much detail on RPKI and ROA's progress
 - Not enough time has elapsed to see penetration
 - No consideration of whether obstacles exist

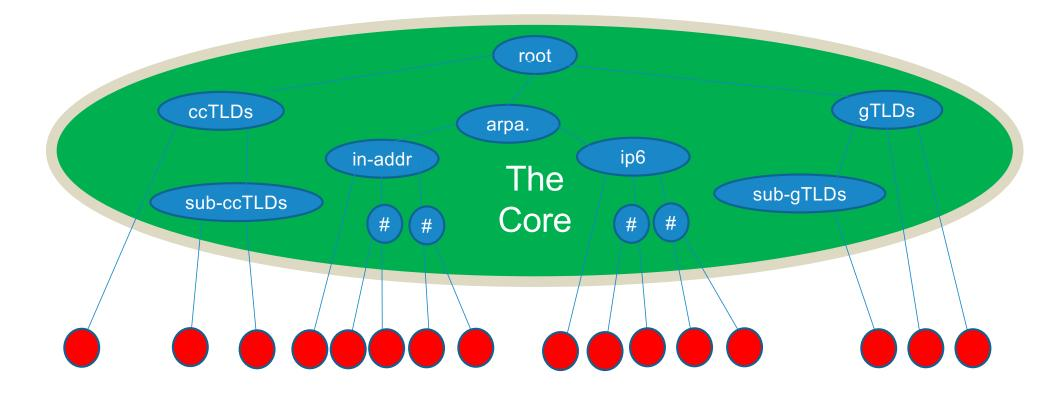


Measuring ROA Deployment in the DNS Core

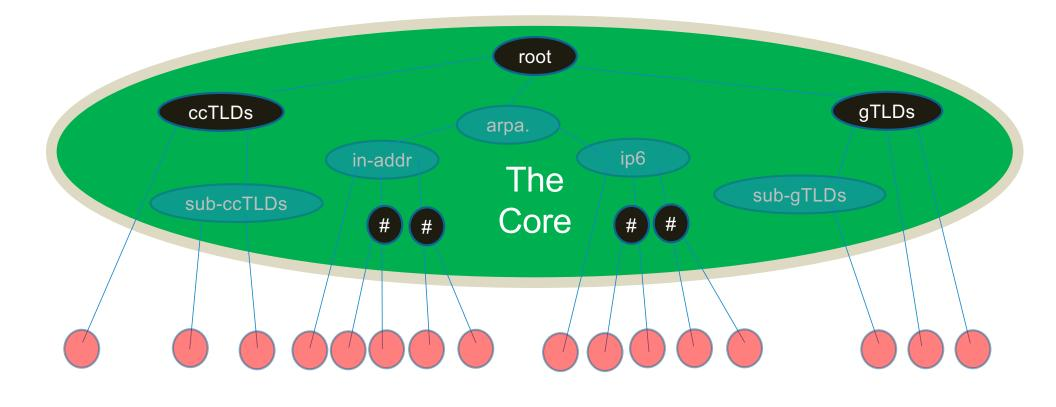
- This talk is not promoting "ROA adoption", just measuring it
 An application/service-specific look at adoption
 - The DNS service, particularly the authoritative core
- ⊙ What is the DNS Core?
- ⊙ What are ROAs?



The DNS Core (in Cartoon Form)



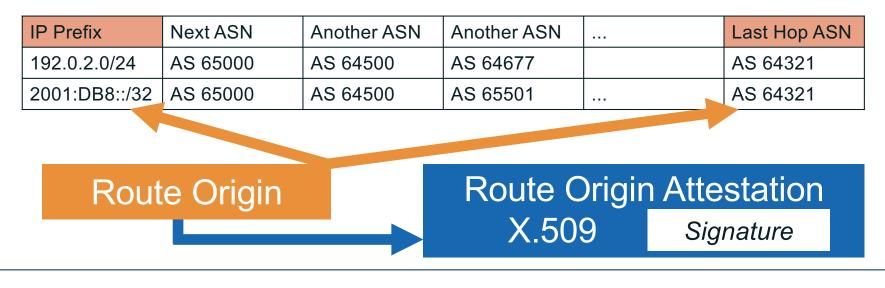
I May "Slip Up" and talk about TLDs this way in the talk



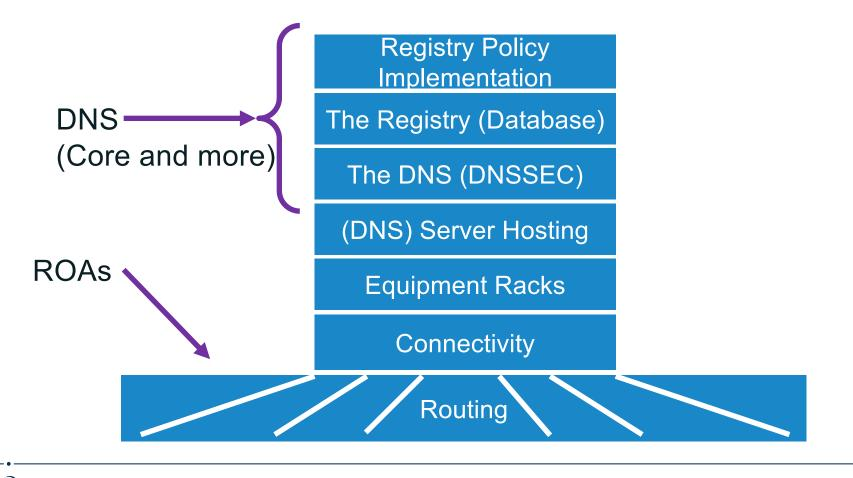
ROAs = Route Origination Authorization

ICANN

- RPKI is a Public Key Infrastructure framework deployed to secure BGP against invalid or unauthorized route announcements
 - ROA stands for Route Origination Authorization is a cryptographic attestation that the ASN is authorized to originate a network prefix



The DNS Core Versus ROAs



Relationship of RPKI, ROAs and DNSSEC

- DNSSEC is a set of extensions assisting security of DNS
 - Allows recipient to verify that data received is genuine
 - Does not guarantee a response is delivered
- RPKI and ROA are meta-data about routes
 - Allows recipient of a BGP route advertisement to assess validity
 - Does not guarantee data arrives
- The intersection for DNS registries
 - DNSSEC helps protect responses, routing security helps protect queries

Is ROA Signing Happening In the DNS Core?

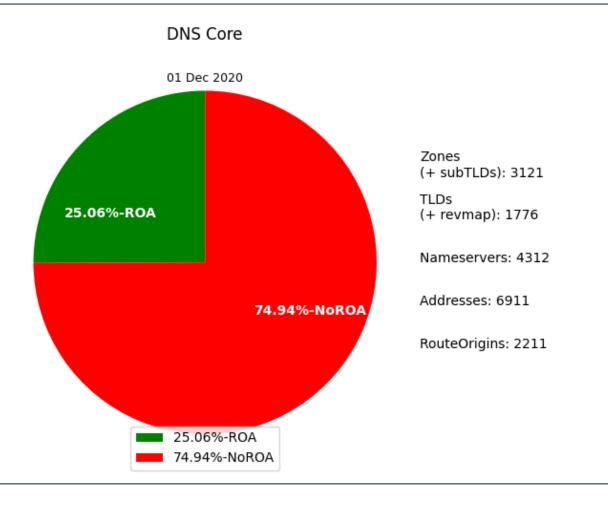
- With ROA a being a (relatively) "new" technology
- How far has it been deployed?
 - Low deployment would suggest it is a "hard sell"
 - High deployment would suggest it solves an "immediate need"
- Is there a pattern to the deployment?
 - Where should efforts to increase adoption be focused?
 - Where would studies discover needed improvement?

Measurement Method

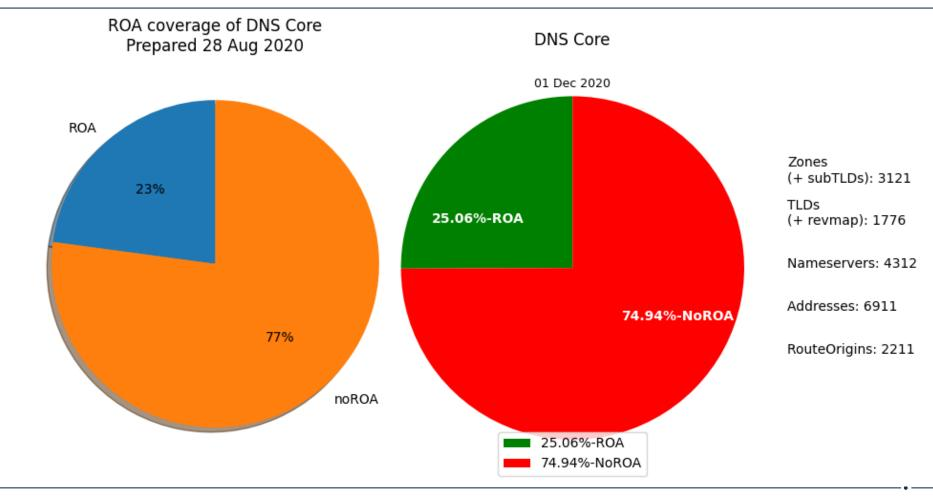
- Use a census (listing) of the the DNS core
- Looked at
 - zones
 - nameservers
 - addresses
 - route originations
 - Relying on Team Cymru's IP to ASN mapping service
- Does the route origination have a *validated-by-RIPE* ROA?

- Yes or No, percentages are "Yes" / ("Yes"+"No")

Overall ROA Coverage (Now = 1 December 2020)



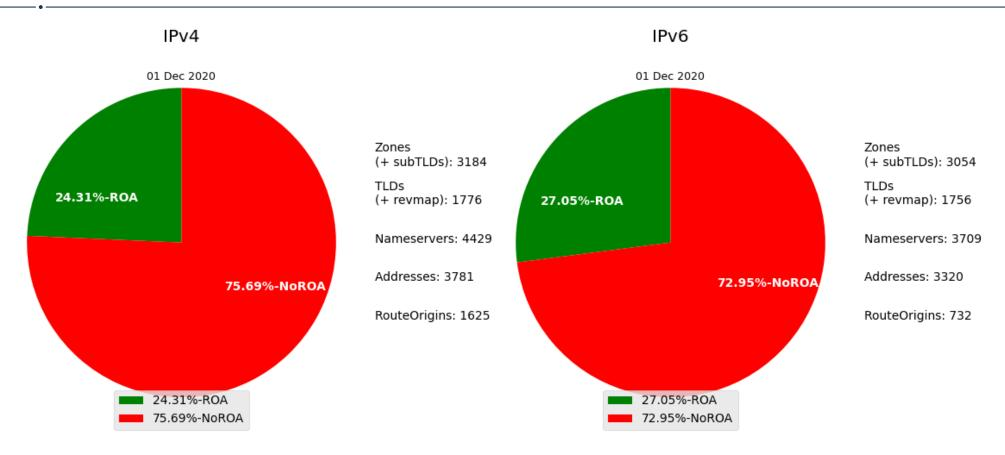
Overall ROA Coverage (~3 months to now)



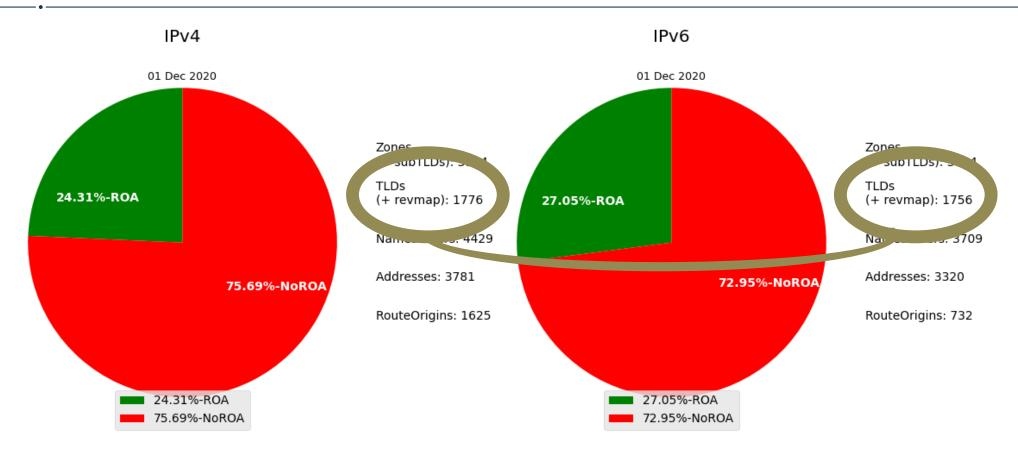
Digging Deeper

- One number is not enough...
- How about
 - IPv4 vs. IPv6?
 - Categories of the DNS Core?
 - Such as ccTLDs, gTLD, and reverse Map (RIRs)
- Or something else?
- A goal is to find "decision points"

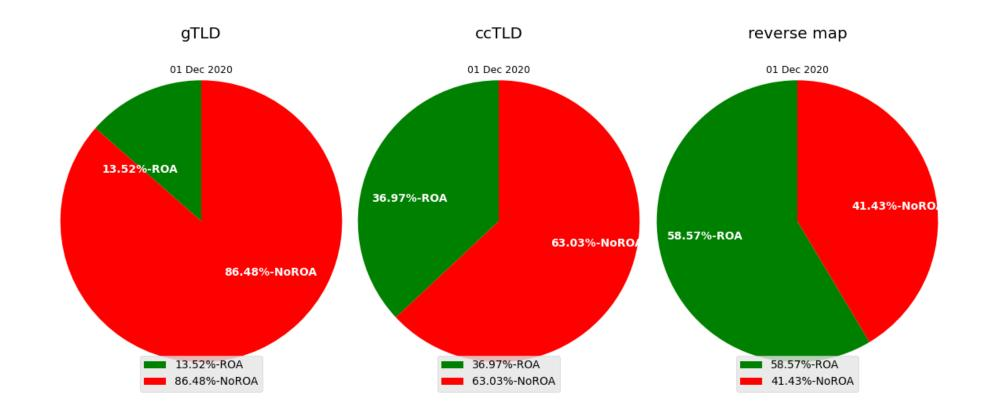
IPv4 versus IPv6?



IPv4 versus IPv6 – What, 20 TLDs fewer in IPv6?



ccTLD / gTLD / Reverse Map



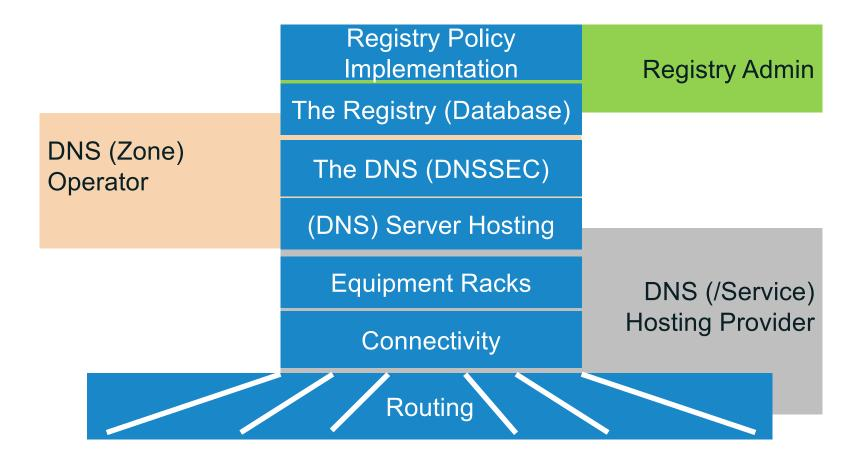
Very Different Results

- Does this show a "true" divide?
 - Some gTLD and ccTLD operations overlap (same operators, same platforms)
 - What role does scale-of-operations play? Many TLDs are jointly operated in one way or another
- The RIR adoption rate seems low against expectations
 - Digging deeper, a lot of the "lowness" can be attributed to one server's IPv4 address and the numerous, un-ROA'd anycast origins it has
 - This hints that there is some "substructure" that begs investigation

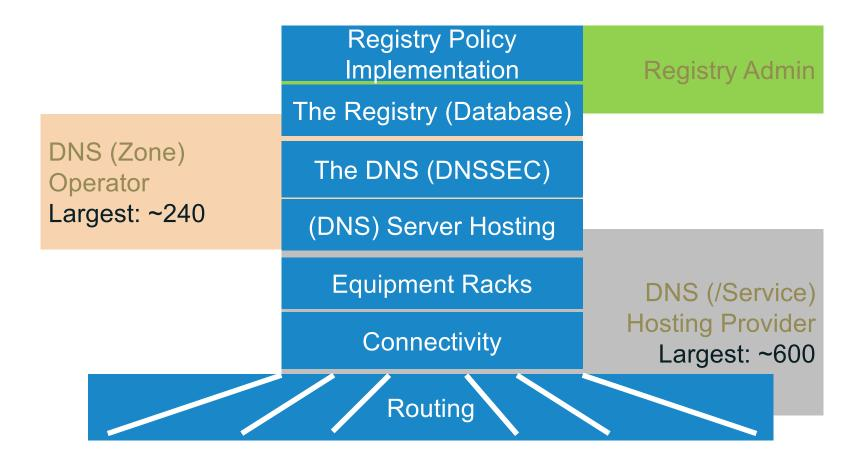
Looking for ROA Coverage Along Decision Points

- DNS Registries are highly layered
 - Many different configurations
 - Many different agreements (contracts)
- Can the routing security policy decision points be discovered and examined?

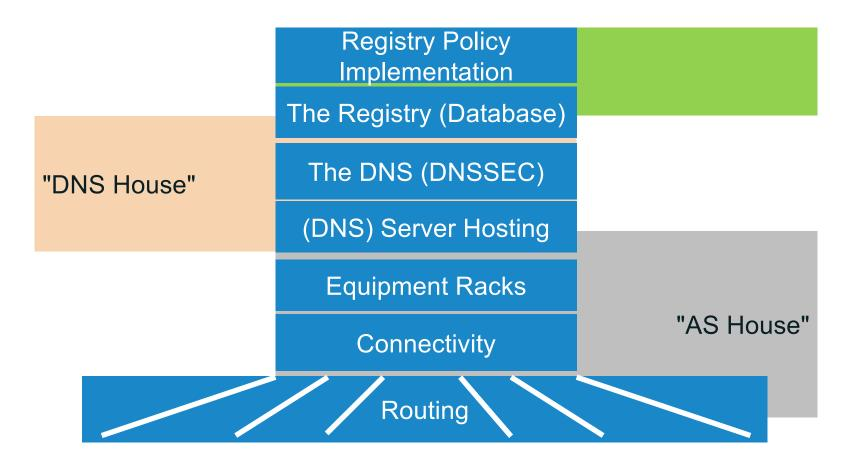
Registry Service Implementation Layers



Registry Service Implementation Layers



Registry Service Implementation Layers



Motivation

- Why try to discover, define, or quantify these "houses"?
 - Discard this: finding "Market Shares"
 - Not a goal, besides, this work is not sufficiently accurate
 - Protocol "Health" and "Deployment Progress"
 - To capture how many decision makers have adopted a protocol (feature)
 - To capture "operator demographics" related to decisions to go/no go
 - To capture, over time, growth milestones
 - Discover leading practices
 - What do operators do?
 - Find places where deeper study could be interesting

DNS House

- DNS SOA Resource Record "RNAME" field
 - Many backend operators use a common RNAME field
- IANA registry Technical Contact
 - A few use custom RNAME fields, but same Tech Contact
- Using the contents of those two fields, find all TLDs that fall into "buckets" based on those

DNS House Table (Part of it)

ICANN

TLD/Rev	ccTLDs	gTLDs	revMap	House
241	0	241	0	hostmaster.donuts.co.
206	3	203	0	hostmaster.neustar.biz./support.ariservices.com.
193	13	180	0	noc.afilias-nst.info.
150	2	148	0	info.verisign-grs.com./nstld.verisign-grs.com.
103	0	0	103	dns-ops.arin.net.
94	6	88	0	hostmaster.centralnic.net.
79	0	79	0	hostmaster.nominet.org.uk.
64	0	0	64	dns.ripe.net.
62	0	0	62	read-txt-record-of-zone-first-dns-admin.apnic.net.
49	0	49	0	noc.gmoregistry.net.
46	0	46	0	cloud-dns-hostmaster.google.com.
32	1	31	0	regops.uniregistry.link./ops.uniregistry.net.
21	0	21	0	td_dns_gtld.knet.cn.
20	0	20	0	dnsmaster.corenic.org.
19	6	13	0	A.F.N.I.C.
•••				
5	1	3	1	JAPAN REGISTRY SERVICES CO. LTD.
•••				

AS House

- More complicated/subjective because autonomous systems are routing objects, not DNS objects
 - Shared "Network names"
 - Shared BGP prefixes
 - Imaginative parsing of the "Network names" and see what's shared
 - Other debatable rules
 - · Commonly serving the same, single zone
- Multiple AS numbers may be in one AS House

AS House Table (Part of it)

```
TLD/rev|Operator
                               Autnum(s)
    615 { 'ULTRADNS, US'}... { '397242', '397235', '397233', '397215', '397232...
    348 | { 'WOODYNET-1, US... | { '42 ' } ...
    288 | { 'RIPE-NCC-AUTHD... | { '197000 ' } ...
    254 | { 'ARIN-PFS-ANYCA... | { '53535', '393225' } ...
    247 { 'VGRS-AC25, US'... } { '396574', '397209', '397198', '396547', '396546...
    216 | { 'AS-AFILIAS1, U... | { '12041', '207266' } ...
    167 | { 'APNIC-ANYCAST-... | { '18368', '18366', '18369' } ...
    151 | { 'LACNIC - Latin... | { '28001', '52224' }...
    131 { 'NETNOD-NDS $Id... | { '56908', '39840', '39871', '8674' }...
    119 { 'NEUSTAR-AS6, U... | { '19905 ' } ...
    108 | { 'CENTRALNIC-ANY... | { '201303', '199330', '60890', '201304' }...
     84 | { 'NOMINETANYCAST... | { '43519', '137502' } ...
     46 | { 'YOUTUBE YOUTUB... | { '43515 ' } ...
     46 \{ 'GOOGLE, US ' \ ... \{ '15169 \} ...
     44 | { 'CIRA-REGISTRY, ... | { '55195', '394354' } ...
     40 | { 'NIC-FR-SITES-S... | { '2486', '2484', '2485' } ...
     39 { 'AFRINIC-ANYCAS... | { '37177', '37181', '33764' }...
     33 | { 'KNIPPWORLDWI, ... | { '50611', '8561', '8391', '48519' } ...
     32 | { 'UNIREGISTRY-AN... | { '62831', '63363' } ...
```

AS House "concept" is not completely settled

- The idea of AS Houses is just a few weeks old, far from "tried and tested" or discussed
- E.g., for a small collection of Autonomous Systems, all serving a single, same TLD, should they be considered acting-as-one?
 - These cases may have very different registered network names, possibly from being "contracted hosting services" but are run by the administration staff
 - It is not necessarily clear yet how to classify these

The Houses versus Changes in the Business

- Early in 2020, one company operating a large (TLD-count) registry back-end operator sold the unit to another company
 - People we know have changed business cards and email addresses
 - But this is not evident in the development of the DNS Houses
 - · Back end transitions take time
- Some transitions have been seen
 - Sometimes the RNAME and the Technical Contact are changed at different times, resulting in "interesting" changes in the houses
 - A reminder: the houses are "heuristically" determined by the data

DNS Houses versus AS Houses

- A TLD can only be in one DNS House
 - Summing the TLD column adds to the number of TLDs
- A TLD can be in multiple AS Houses
 - Summing the TLD column will be greater than the TLDs
- A company may operate both a DNS House (or DNS Houses) and a AS House (or AS Houses)
 - Some may run everything "in house"



All DNS Houses feeding All AS Houses

- Left Column
 - DNS Houses Stacked
 - Box size proportional to TLDs
 - Names "masked"

Right Column

- AS Houses Stacked
- Box size proportional to TLDs
- Names "masked"

Black Lines

- 1+ TLD sent from DNS to AS house
- The "long tail"

Red Lines

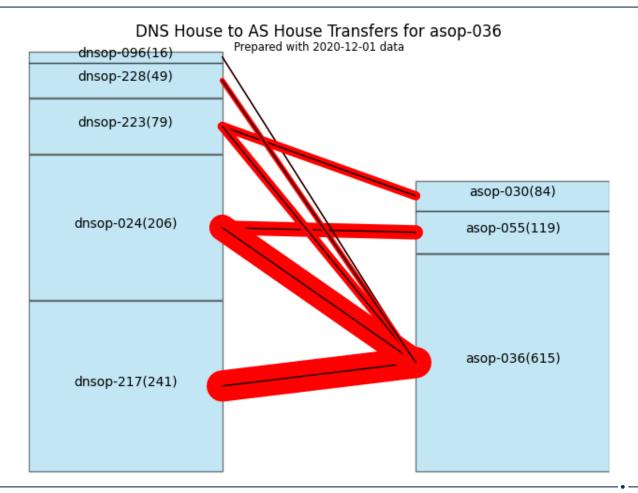
- Proportional to number of TLDs sent; high-volume visible
- Names are masked
 - TLD Count in parenthesis





Largest AS Operator "High Volume" Relationships


- ASOP-036
 - Undergoing changes
 - ASOP-055 is a recent "fork"
- Three "large DNS Houses" fed all their zones exclusively to this AS House
- Another DNS House fed all zones to this house as well as another



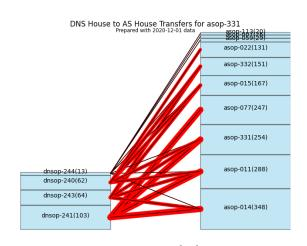
"Notable" Non-registry AS House

- AS operator 014
 - Only supplies DNS services
 - Does not operate a TLD
- Lots of relationships with small DNS Houses
- Provides services to RIRs

 The "red lines"
- ASOP-036 appears because it also provides services to some of ASOP-014 customers




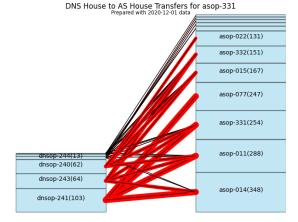
A Tale of Two RIRs



• High Volume Only


- Meaning, over 10 reverse maps zones
- The two RIRs look the same as each other





All cases

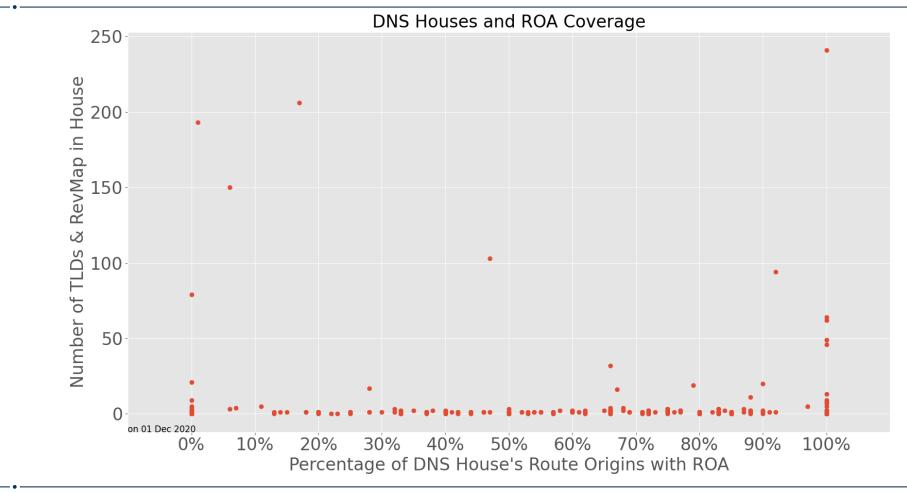
The RIR on the right also secondaries many singleton TLD operators



Back to ROAs and (DNS/AS) Houses

The idea was to plot ROA deployment per house
 – Looking for patterns...

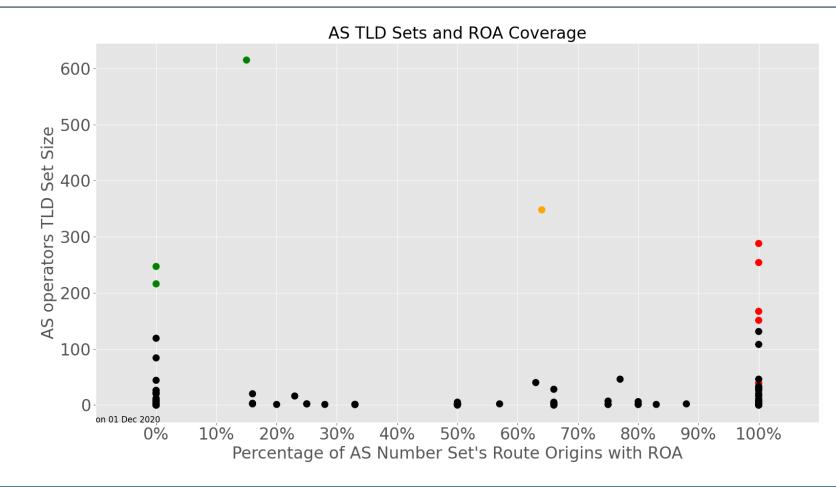
DNS House Chart



DNS Houses vs ROA Deployment

- Hmmm nothing, really, maybe something...but, no
- (Why are the dots red? I don't recall. But the color does separate them from the dust on the screen. ;))

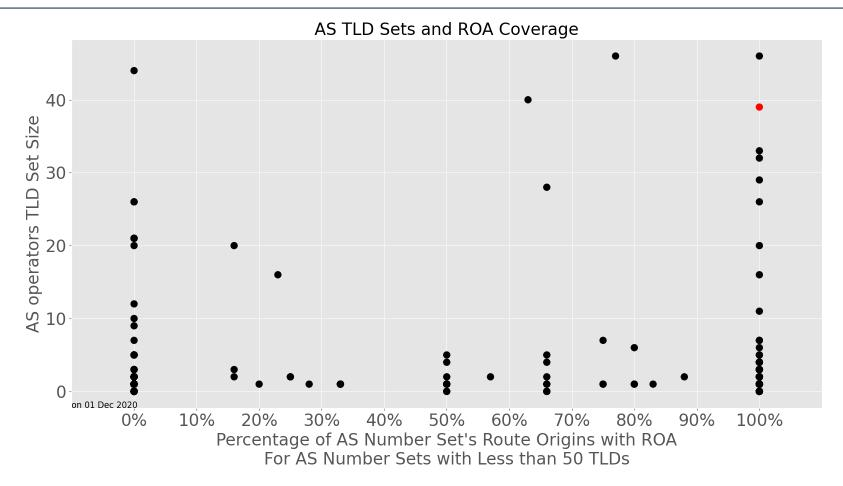
AS House Chart



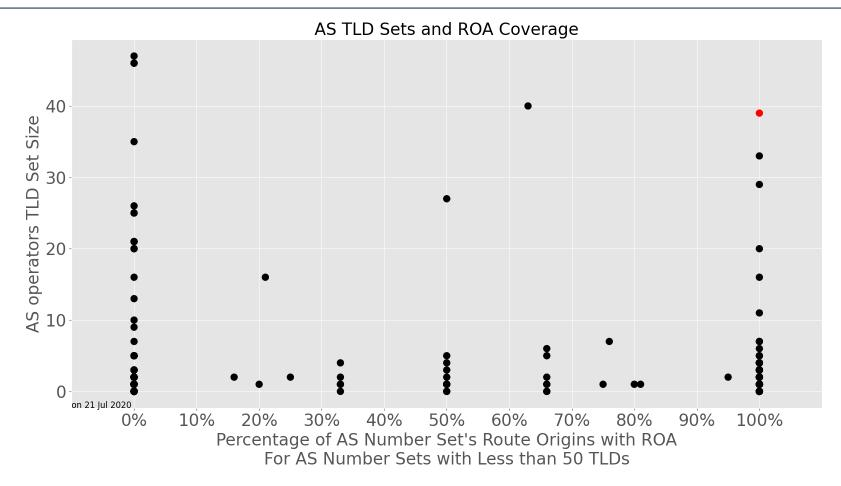
AS Houses vs ROA Deployment

- A noticeable "U" shape with two outliers
 - Not so coincidently, those are ASOP-036 (green) and ASOP-014 (orange) from earlier
 - The other "green dots" are other operators
- The red dots are RIRs (4 of 5 visible here)
- The next slide is for 1 Dec 2020, the following is for 21 Jul 2020
 - An elementary attempt to show change over time

AS House Chart for houses with < 50 TLDs served



AS House Chart for houses with < 50 TLDs served



ICANN

Smaller AS Houses vs ROA Deployment

- It looks like the larger houses in this view are more likely to deploy ROAs
- Granted, the sample size is small for a scatter plot
- FWIW: The 5th RIR is visible here

Wrap Up

- The interesting part of this exercise is the analysis involved in developing the visualizations
 - The houses are based on heuristics which may fail over time
- Tracking ROA deployment over time
 - The data is available to run the snapshot any day back a few months
- The DNS Core isn't representative of the commercial DNS
 But it is "closed environment" one can study over a long term

Engage with ICANN



Thank You and Questions

Visit us at **icann.org** Email: edward.lewis@icann.org









flickr.com/icann

