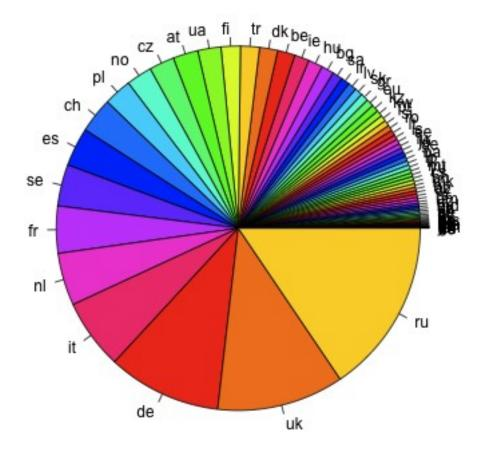


RIPE NCC Membership Growth

Nigel Titley
RIPE NCC Chairman

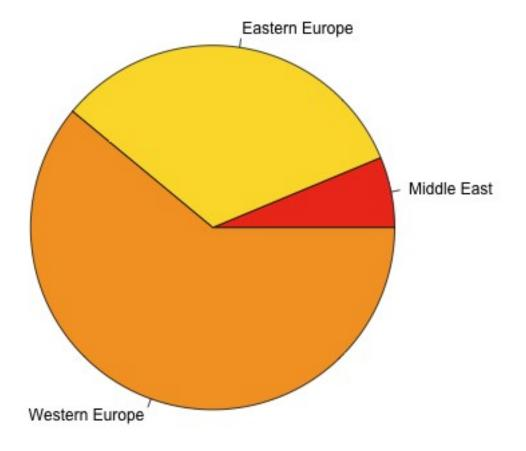


Membership per Country Code



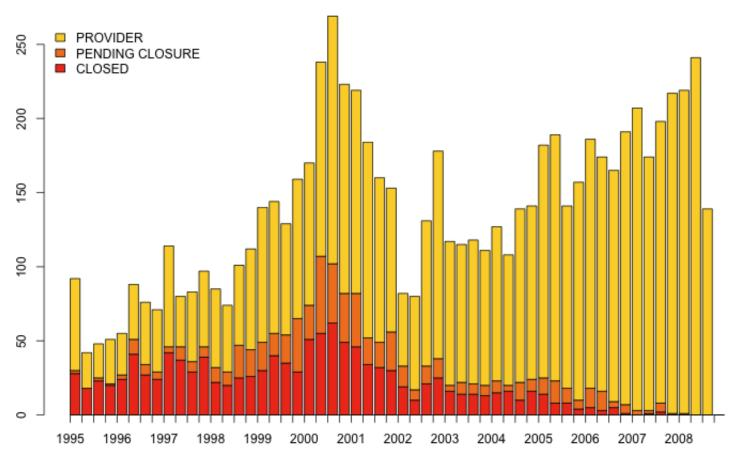


Membership per Region



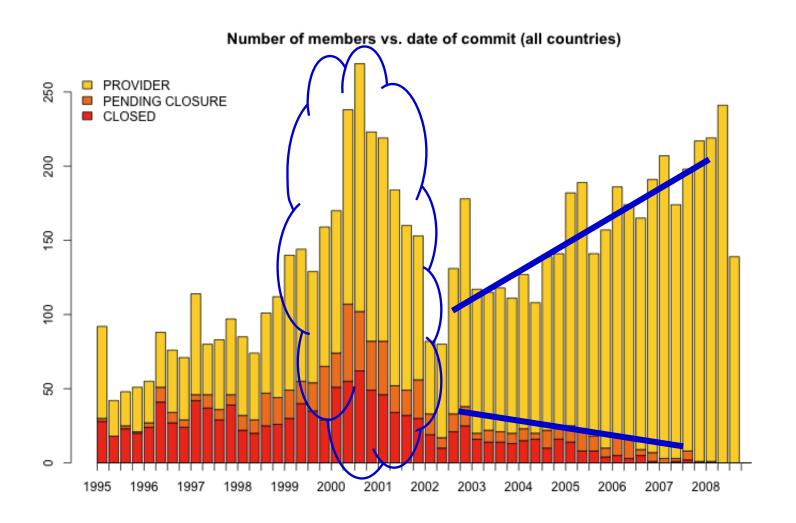


Number of members vs. date of commit (all countries)



Sign-Up Quarter





Sign-Up Quarter



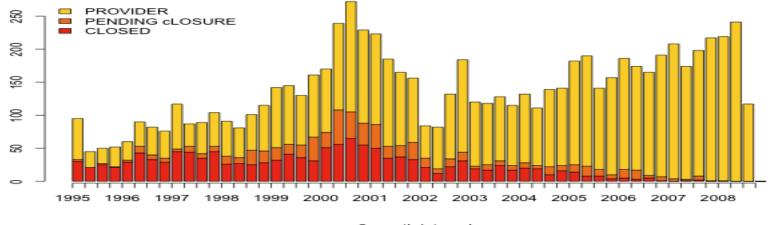
- Post-bubble trends are steady :
 - The rate of new members signing up is increasing
 - The rate of members closing is decreasing
- We are approaching sign-up rates similar to the peak of the bubble
- ... and we retain them so far.

We are doing quite well!

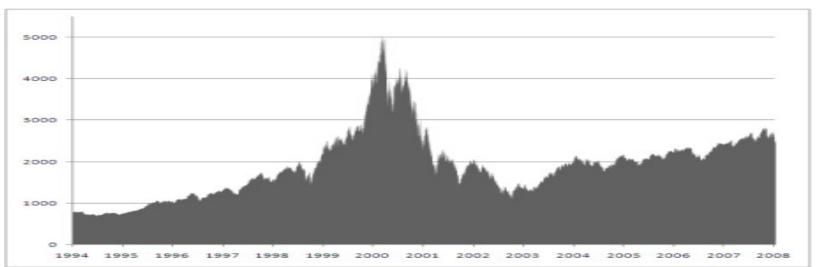


Membership Rates and NASDAQ ...

Distribution number of registries vs. commit date



3 month intervals



http://en.wikipedia.org/wiki/Image:Nasdaq2.png



- We are roughly following the economy ...
 - ... well, at least one prominent indicator of our particular economy,
 - ... and we might be on the rise towards another bubble bursting,
 - ... in our whole region or just one area of it,
 - ... but all that is quite hard to predict.

Lessons:

- Plan for continued membership growth
- Watch economic indicators
- Monitor membership
 - sign-up and closure rates
 - other significant behaviour

